



MOTEL with SWIMMING POOL - Item No. 45198

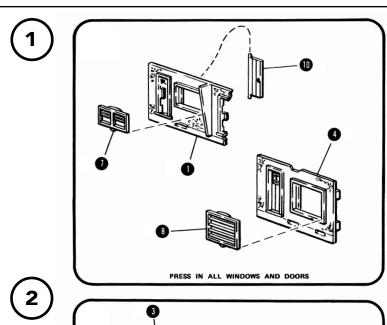
Snap-fit • No glue necessary • Styled after authentic American prototype • Ages 14+

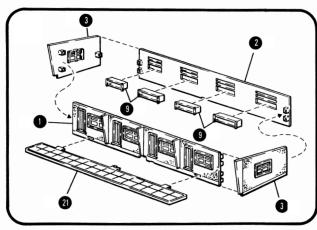
IMPORTANT - BEFORE STARTING:

- If decals or signs are included, apply prior to assembly.
- Check contents against list of parts.
- Carefully trim any excess plastic from the parts before assembling.
 Although no glue is necessary, you may also wish to add a few drops of styrene cement to joints for permanent construction.

3 = PART NUMBER

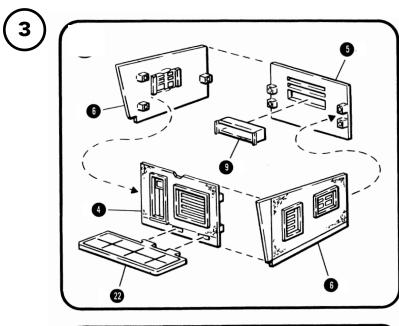
3 = ASSEMBLY SEQUENCE NUMBER

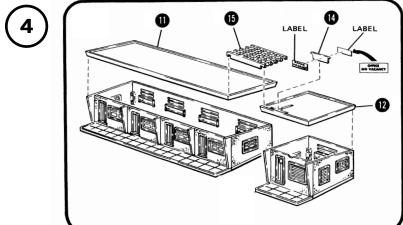


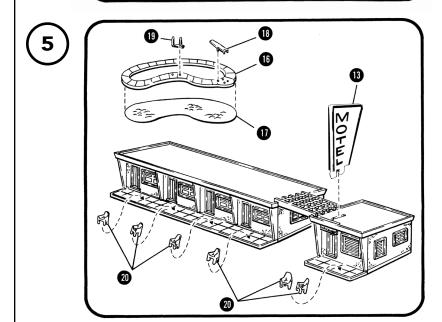


	LIST OF PARTS	
<u>PART NO.</u>	PART NAME	<u>QTY</u>
1	MOTEL FRONT WALL	1
2	MOTEL REAR WALL	1
3	MOTEL SIDE WALLS	2
4	OFFICE FRONT WALL	1
5	OFFICE REAR WALL	1
6	OFFICE SIDE WALLS	2
7	REGULAR WINDOWS	8
8	JALOUSIE WINDOWS	2
9	AIR CONDITIONERS	5
10	DOORS	5
11	MOTEL ROOF	1
12	OFFICE ROOF	1
13	LARGE ADV SIGN	1
14	HANGING SIGN	1
15	LATTICE ROOF	1
16	POOL	1
17	WATER	1
18	DIVING BOARD	1
19	LADDER	1
20	CHAIRS	6
21	FRONT WALK (large)	1
22	FRONT WALK (small)	1

H5198-IS001







BACHMANN INDUSTRIES, INC. 1400 EAST ERIE AVENUE PHILADELPHIA, PA 19124 USA www.bachmanntrains.com



PRINTED IN CHINA